

# Healthcare-Associated Infections Report, 2016



## California Pacific Medical Center, Pacific Campus Hospital (San Francisco)

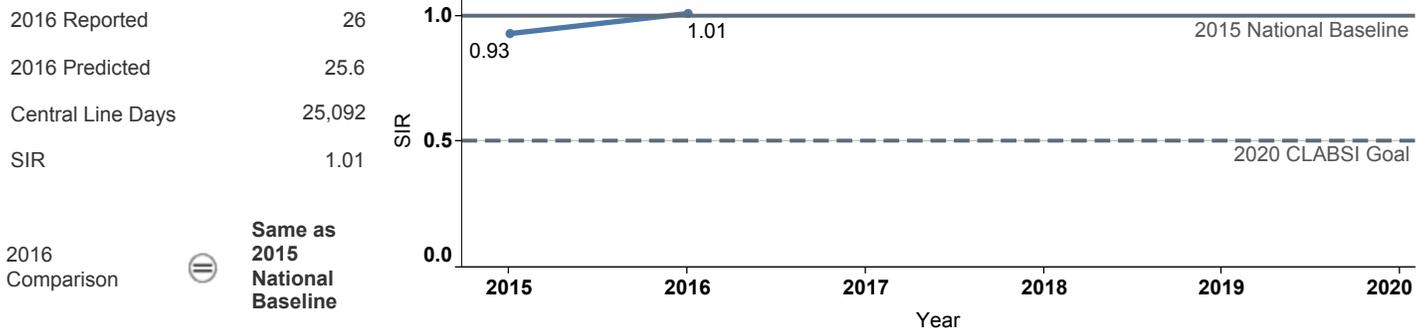
### Hospital Characteristics

County: **San Francisco** Medical School Affiliation: **Graduate** Hospital Type: **Community, > 250 beds**

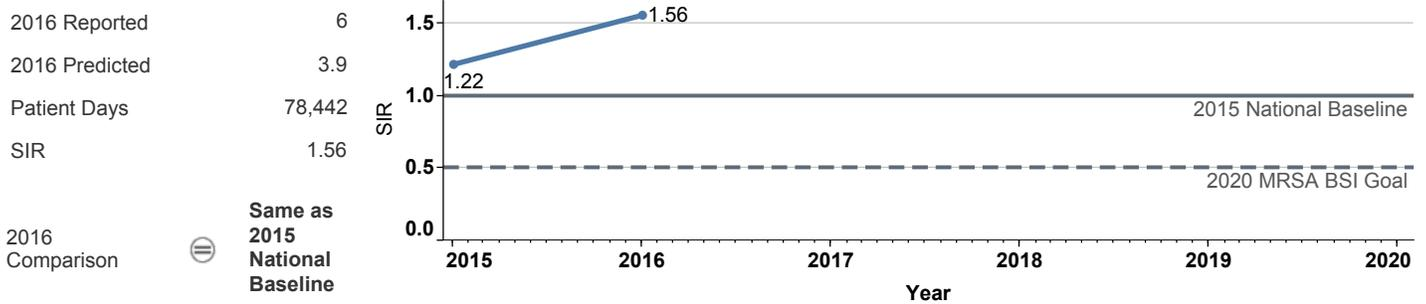
Select by Facility Name: **California Pacific Medical Cent..**

The **blue lines** show this hospital's healthcare-associated infection (HAI) incidence for 2015 and 2016, reported as standardized infection ratios (SIR) when possible. Each result is interpreted as the **⊖ Same**, **★ Better**, or **✖ Worse** than the national or state comparison.

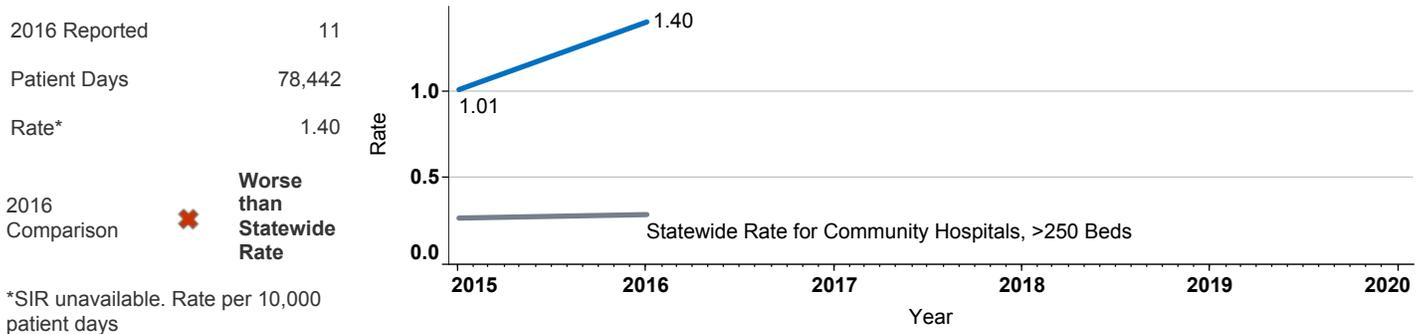
### Central Line Associated Bloodstream Infection (CLABSI)



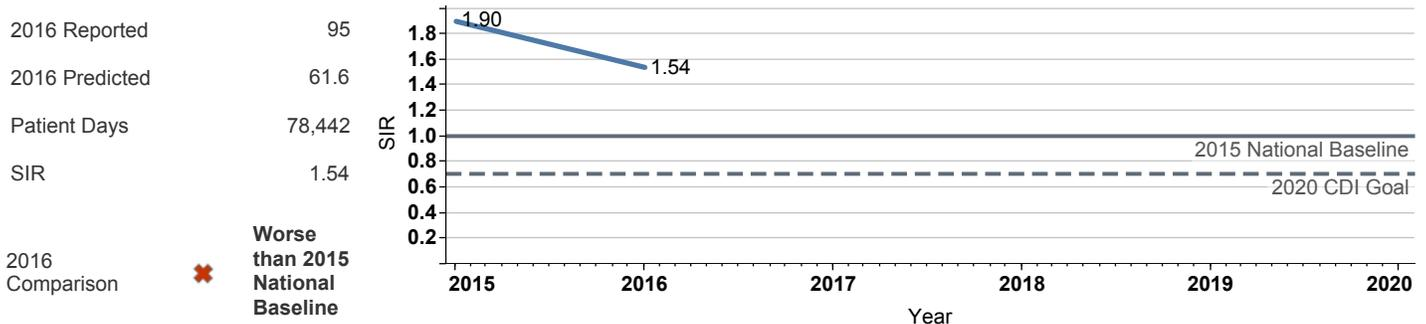
### Methicillin-Resistant *Staphylococcus aureus* Bloodstream Infection (MRSA BSI)



### Vancomycin-Resistant *Enterococcus* Bloodstream Infection (VRE BSI)



### Clostridium difficile Infection (CDI)



## Surgical Site Infection (SSI)

| Procedure Type                         | Reported SSI | Predicted SSI | Number of Procedures | SIR                                    | Compared with 2015 National Baseline |
|--|--------------|---------------|----------------------|--|--------------------------------------|
| Appendix surgery                       | 0            | 0.3           | 121                  | 0.00                                   | ⊖ Same                               |
| Bile duct, liver or pancreatic surgery | 1            | 5.2           | 254                  | 0.19                                   | ★ Better                             |
| Cardiac surgery                        | 0            | 0.5           | 123                  | 0.00                                   | ⊖ Same                               |
| Cesarean section                       | 0            | 0.0           | 1                    | Not enough procedures to calculate SIR |                                      |
| Colon surgery                          | 2            | 4.3           | 186                  | 0.46                                   | ⊖ Same                               |
| Coronary bypass, chest and donor in..  | 0            | 0.4           | 56                   | 0.00                                   | ⊖ Same                               |
| Coronary bypass, chest incision only   | 0            | 0.1           | 13                   | Not enough procedures to calculate SIR |                                      |
| Exploratory abdominal surgery (lapar.. | 2            | 2.6           | 419                  | 0.78                                   | ⊖ Same                               |
| Gallbladder surgery                    | 0            | 2.1           | 233                  | 0.00                                   | ⊖ Same                               |
| Gastric surgery                        | 1            | 1.6           | 150                  | 0.63                                   | ⊖ Same                               |
| Heart transplant                       | 0            | 1.9           | 23                   | 0.00                                   | ⊖ Same                               |
| Hip prosthesis                         | 0            | 1.2           | 120                  | 0.00                                   | ⊖ Same                               |
| Hysterectomy, abdominal                | 0            | 0.7           | 87                   | 0.00                                   | ⊖ Same                               |
| Hysterectomy, vaginal                  | 0            | 0.0           | 4                    | Not enough procedures to calculate SIR |                                      |
| Kidney surgery                         | 0            | 0.4           | 110                  | 0.00                                   | ⊖ Same                               |
| Kidney transplant                      | 0            | 1.1           | 193                  | 0.00                                   | ⊖ Same                               |
| Knee prosthesis                        | 1            | 1.0           | 144                  | 1.04                                   | ⊖ Same                               |
| Laminectomy                            | 0            | 0.3           | 122                  | 0.00                                   | ⊖ Same                               |
| Liver transplant                       | 1            | 2.8           | 58                   | 0.36                                   | ⊖ Same                               |
| Open reduction of fracture             | 0            | 0.7           | 146                  | 0.00                                   | ⊖ Same                               |
| Ovarian surgery                        | 0            | 0.1           | 97                   | Not enough procedures to calculate SIR |                                      |
| Pacemaker surgery                      | 0            | 0.2           | 117                  | 0.00                                   | ⊖ Same                               |
| Rectal surgery                         | 0            | 0.5           | 64                   | 0.00                                   | ⊖ Same                               |
| Small bowel surgery                    | 3            | 4.0           | 207                  | 0.74                                   | ⊖ Same                               |
| Spinal fusion                          | 0            | 0.6           | 109                  | 0.00                                   | ⊖ Same                               |
| Spleen surgery                         | 0            | 0.1           | 34                   | Not enough procedures to calculate SIR |                                      |
| Thoracic surgery                       | 0            | 0.8           | 178                  | 0.00                                   | ⊖ Same                               |

Data tables available from the California Health and Human Services Open Data Portal: <https://chhs.data.ca.gov/>

Information on interpreting this report: <https://www.cdph.ca.gov/Programs/CHCQ/HAH/Pages/AnnualHAIRReports.aspx>