Healthcare-Associated Infections Report, 2016

Sharp Mary Birch Hospital For Women And Newborns (San Diego)



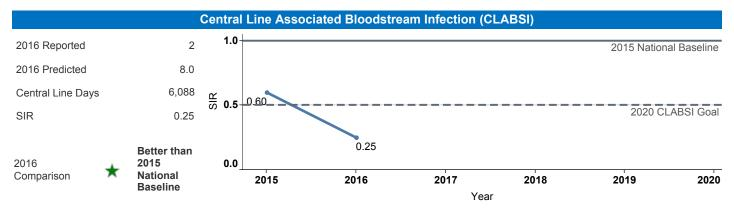


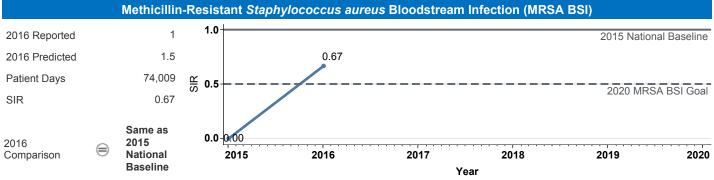
County Medical School Affiliation Hospital Type

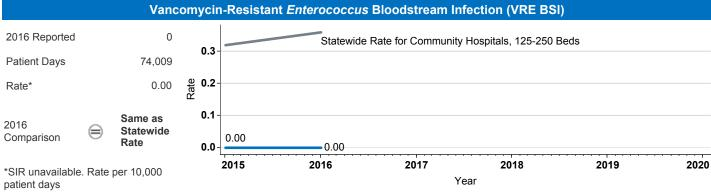
San Diego No Community, 125 – 250 beds

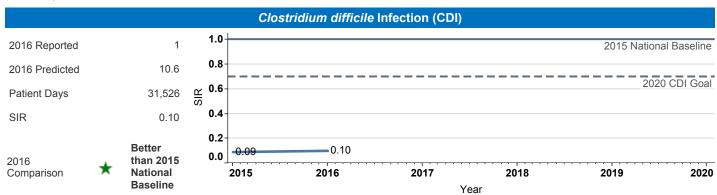
Select by Facility Name Sharp Mary Birch Hospital For..

The **blue lines** show this hospital's healthcare-associated infection (HAI) incidence for 2015 and 2016, reported as standardized infection ratios (SIR) when possible. Each result is interpreted as the Same, * Better, or * Worse than the national or state comparison.









Surgical Site Infection (SSI)

Procedure Type	Reported SSI	Predicted SSI	Number of Procedures	SIR	Compared with 2015 National Baseline	
Appendix surgery	0	0.0	5	Not enough procedures to calculate SIR		
Bile duct, liver or pancreatic surgery	0	0.0	1	Not enough procedures to calculate SIR		
Cesarean section	14	2.8	3,314	5.04	×	Worse
Colon surgery	0	0.1	5	Not enough procedures to calculate SIR		
Exploratory abdominal surgery (lapar	0	0.1	56	Not enough procedures to calculate SIR		
Gallbladder surgery	0	0.0	2	Not enough procedures to calculate SIR		
Heart transplant	0	0.0	1	Not enough procedures to calculate SIR		
Hysterectomy, abdominal	3	3.2	551	0.94	\Rightarrow	Same
Hysterectomy, vaginal	1	0.2	38	Not enough procedures to calculate SIR		
Ovarian surgery	0	0.2	282	Not enough procedures to calculate SIR		
Rectal surgery	0	0.0	3	Not enough procedures to calculate SIR		
Small bowel surgery	0	0.0	2	Not enough procedures to calculate SIR		
Spleen surgery	0	0.0	1	Not enough procedures to calculate SIR		

Data tables available from the California Health and Human Services Open Data Portal: https://chhs.data.ca.gov/

 ${\it Information~on~interpreting~this~report:~} \underline{{\tt https://www.cdph.ca.gov/Programs/CHCQ/HAI/Pages/AnnualHAIReports.aspx}}$