Healthcare-Associated Infections Report, 2016

Victor Valley Global Medical Center (Victorville)



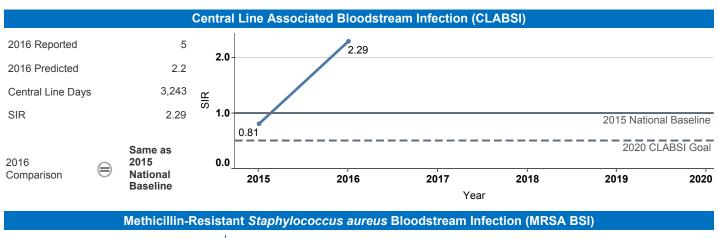


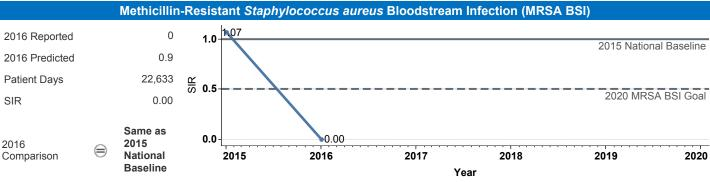
County Medical School Affiliation Hospital Type

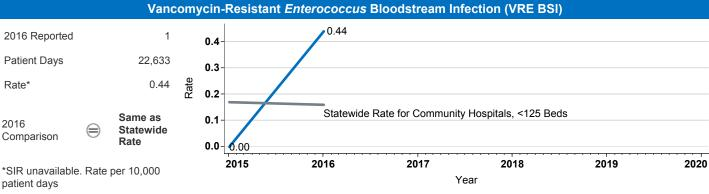
San Bernardino No Community, < 125 beds

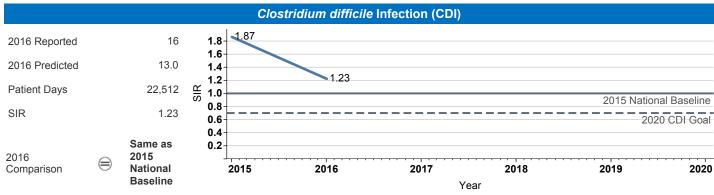
Select by Facility Name Victor Valley Global Medical C..

The **blue lines** show this hospital's healthcare-associated infection (HAI) incidence for 2015 and 2016, reported as standardized infection ratios (SIR) when possible. Each result is interpreted as the Same, **Better, or **Worse* than the national or state comparison.









Surgical Site Infection (SSI)

Procedure Type	Reported SSI	Predicted SSI	Number of Procedures	SIR	Compared with 2015 National Baseline	
Appendix surgery	0	0.1	47	Not enough procedures to calculate SIR		
Cesarean section	0	0.6	509	0.00	\Rightarrow	Same
Colon surgery	3	1.4	59	2.22	\Rightarrow	Same
Exploratory abdominal surgery (lapar	0	0.0	5	Not enough procedures to calculate SIR		
Gallbladder surgery	0	0.2	108	0.00	\Rightarrow	Same
Gastric surgery	0	0.1	7	Not enough procedures to calculate SIR		
Hip prosthesis	1	0.4	64	2.48	\Rightarrow	Same
Hysterectomy, abdominal	1	0.8	129	1.33	\Rightarrow	Same
Hysterectomy, vaginal	0	0.8	201	0.00	\Rightarrow	Same
Knee prosthesis	0	0.7	150	0.00	\Rightarrow	Same
Laminectomy	0	0.0	10	Not enough procedures to calculate SIR		
Open reduction of fracture	1	0.2	32	Not enough procedures to calculate SIR		
Ovarian surgery	0	0.0	23	Not enough procedures to calculate SIR		
Pacemaker surgery	1	0.1	65	Not enough procedures to calculate SIR		
Small bowel surgery	1	0.1	6	Not enough procedures to calculate SIR		
Spinal fusion	0	0.3	61	0.00	\Rightarrow	Same
Thoracic surgery	0	0.0	1	Not enough procedures to calculate SIR		

Data tables available from the California Health and Human Services Open Data Portal: https://chhs.data.ca.gov/

 ${\it Information~on~interpreting~this~report:~} \underline{{\tt https://www.cdph.ca.gov/Programs/CHCQ/HAI/Pages/AnnualHAIReports.aspx}}$