Healthcare-Associated Infections Report, 2016

Baseline

West Anaheim Medical Center (Anaheim)

County

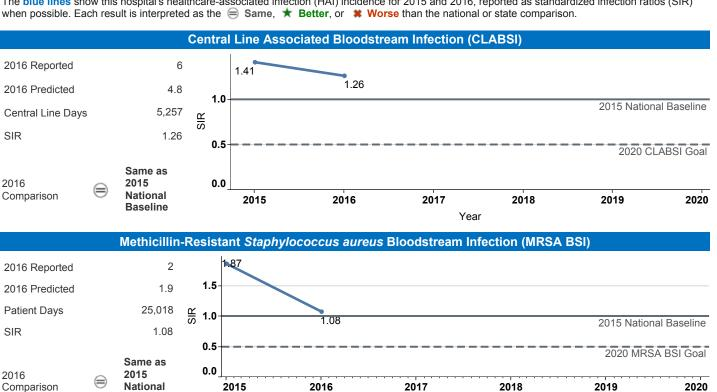
Orange

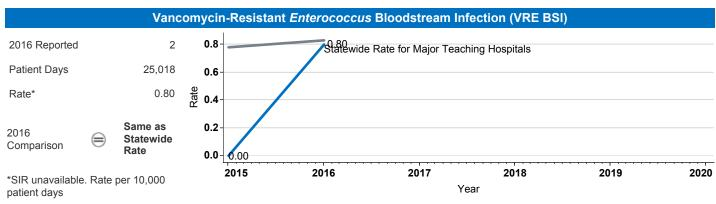




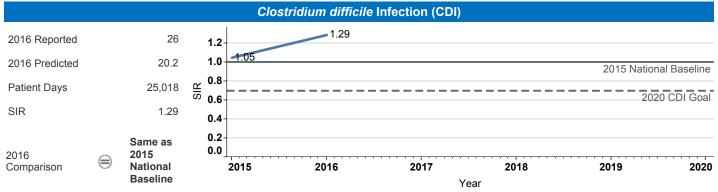
Select by Facility Name West Anaheim Medical Center

The blue lines show this hospital's healthcare-associated infection (HAI) incidence for 2015 and 2016, reported as standardized infection ratios (SIR)





Year



Surgical Site Infection (SSI)

Procedure Type	Reported SSI	Predicted SSI	Number of Procedures	SIR	Compared with 2015 National Baseline	
Appendix surgery	0	0.2	83	Not enough procedures to calculate SIR		
Bile duct, liver or pancreatic surgery	0	0.0	2	Not enough procedures to calculate SIR		
Colon surgery	0	0.4	20	0.00	\Rightarrow	Same
Coronary bypass, chest and donor in	0	0.2	30	Not enough procedures to calculate SIR		
Coronary bypass, chest incision only	0	0.1	14	Not enough procedures to calculate SIR		
Exploratory abdominal surgery (lapar	0	0.3	59	0.00	\Rightarrow	Same
Gallbladder surgery	0	0.3	150	0.00	\Rightarrow	Same
Gastric surgery	0	0.1	6	Not enough procedures to calculate SIR		
Hip prosthesis	0	0.3	27	0.00	\Rightarrow	Same
Knee prosthesis	0	0.1	12	Not enough procedures to calculate SIR		
Laminectomy	0	0.0	13	Not enough procedures to calculate SIR		
Open reduction of fracture	0	0.7	88	0.00	\Rightarrow	Same
Ovarian surgery	0	0.0	12	Not enough procedures to calculate SIR		
Pacemaker surgery	0	0.0	14	Not enough procedures to calculate SIR		
Rectal surgery	0	0.0	2	Not enough procedures to calculate SIR		
Small bowel surgery	0	0.2	13	0.00	\Rightarrow	Same
Spinal fusion	0	0.0	12	Not enough procedures to calculate SIR		
Thoracic surgery	0	0.0	2	Not enough procedures to calculate SIR		

Data tables available from the California Health and Human Services Open Data Portal: https://chhs.data.ca.gov/

 ${\it Information~on~interpreting~this~report:~} \underline{{\tt https://www.cdph.ca.gov/Programs/CHCQ/HAI/Pages/AnnualHAIReports.aspx}}$