Healthcare-Associated Infections Report, 2016

La Palma Intercommunity Hospital (La Palma)

No

County

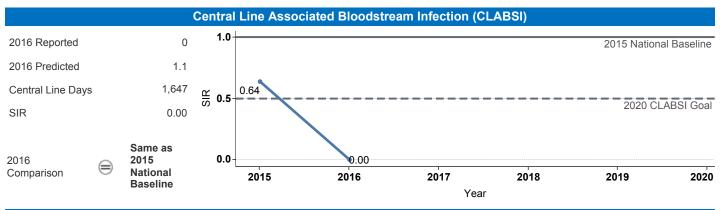
Orange

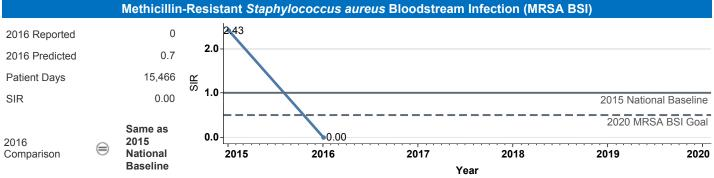


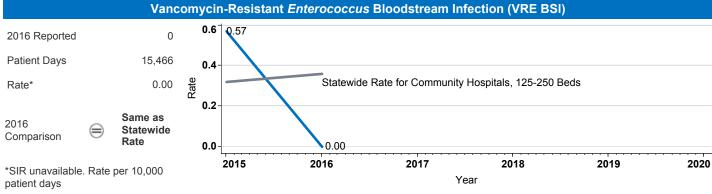


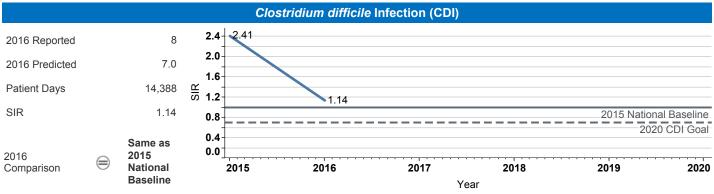
Select by Facility Name La Palma Intercommunity Hos..

The blue lines show this hospital's healthcare-associated infection (HAI) incidence for 2015 and 2016, reported as standardized infection ratios (SIR) when possible. Each result is interpreted as the e Same, * Better, or * Worse than the national or state comparison.









Surgical Site Infection (SSI)

Procedure Type	Reported SSI	Predicted SSI	Number of Procedures	SIR	Compared with 2015 National Baseline	
Appendix surgery	0	0.1	47	Not enough procedures to calculate SIR		
Bile duct, liver or pancreatic surgery	0	0.1	9	Not enough procedures to calculate SIR		
Cesarean section	0	0.1	92	Not enough procedures to calculate SIR		
Colon surgery	0	0.2	14	0.00	\Rightarrow	Same
Exploratory abdominal surgery (lapar	0	0.2	49	0.00	\Rightarrow	Same
Gallbladder surgery	0	0.2	61	0.00	\Rightarrow	Same
Gastric surgery	0	0.1	9	Not enough procedures to calculate SIR		
Hip prosthesis	0	0.0	9	Not enough procedures to calculate SIR		
Hysterectomy, abdominal	0	0.0	2	Not enough procedures to calculate SIR		
Knee prosthesis	0	0.0	2	Not enough procedures to calculate SIR		
Open reduction of fracture	0	0.2	34	Not enough procedures to calculate SIR		
Ovarian surgery	0	0.0	12	Not enough procedures to calculate SIR		
Pacemaker surgery	0	0.0	25	Not enough procedures to calculate SIR		
Rectal surgery	0	0.0	1	Not enough procedures to calculate SIR		
Small bowel surgery	0	0.3	15	0.00	\Rightarrow	Same
Thoracic surgery	0	0.0	1	Not enough procedures to calculate SIR		

Data tables available from the California Health and Human Services Open Data Portal: https://chhs.data.ca.gov/

 ${\it Information~on~interpreting~this~report:~} \underline{{\tt https://www.cdph.ca.gov/Programs/CHCQ/HAI/Pages/AnnualHAIReports.aspx}}$