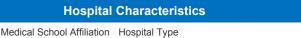
Healthcare-Associated Infections Report, 2016

Children's Hospital of Orange County (Orange)

County

Orange

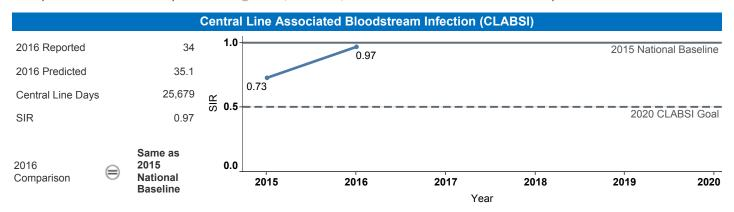


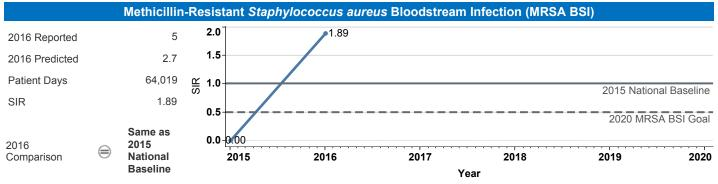


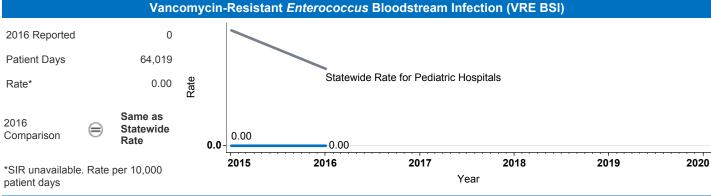
Pediatric

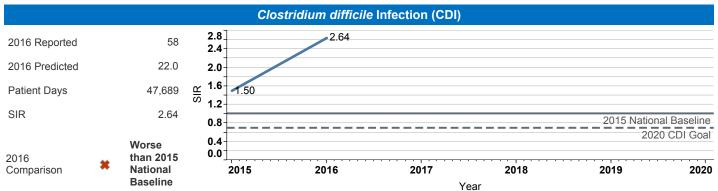
Select by Facility Name Children's Hospital of Orange ...

The **blue lines** show this hospital's healthcare-associated infection (HAI) incidence for 2015 and 2016, reported as standardized infection ratios (SIR) when possible. Each result is interpreted as the Same, **Better, or **Worse* than the national or state comparison.









Surgical Site Infection (SSI)

Procedure Type	Reported SSI	Predicted SSI	Number of Procedures	SIR	Compared with 2015 National Baseline
Appendix surgery	0	0.0	5	Not enough procedures to calculate SIR	
Cardiac surgery	0	0.0	3	Not enough procedures to calculate SIR	
Colon surgery	0	0.1	2	Not enough procedures to calculate SIR	
Exploratory abdominal surgery (lapar	0	0.1	9	Not enough procedures to calculate SIR	
Gallbladder surgery	0	0.0	7	Not enough procedures to calculate SIR	
Gastric surgery	0	0.1	6	Not enough procedures to calculate SIR	
Laminectomy	0	0.0	5	Not enough procedures to calculate SIR	
Open reduction of fracture	0	0.0	1	Not enough procedures to calculate SIR	
Ovarian surgery	0	0.0	6	Not enough procedures to calculate SIR	
Small bowel surgery	0	0.2	7	Not enough procedures to calculate SIR	
Spinal fusion	0	0.1	7	Not enough procedures to calculate SIR	
Thoracic surgery	0	0.0	7	Not enough procedures to calculate SIR	

Data tables available from the California Health and Human Services Open Data Portal: https://chhs.data.ca.gov/

 ${\it Information~on~interpreting~this~report:~} \underline{{\tt https://www.cdph.ca.gov/Programs/CHCQ/HAI/Pages/AnnualHAIReports.aspx}}$