Healthcare-Associated Infections Report, 2016

Anaheim Global Medical Center (Anaheim)

2016

Comparison





2015

National

Baseline

Select by Facility Name Anaheim Global Medical Center

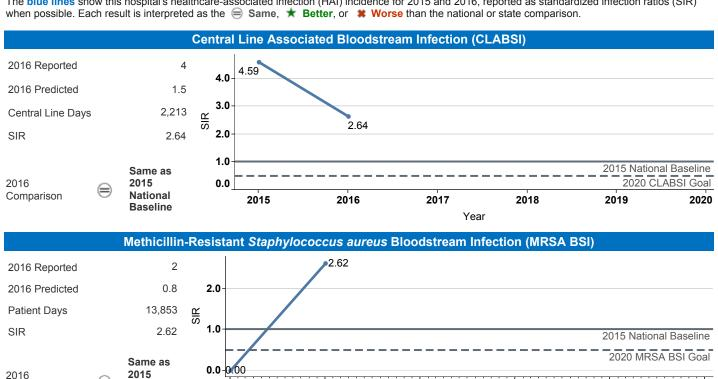
2019

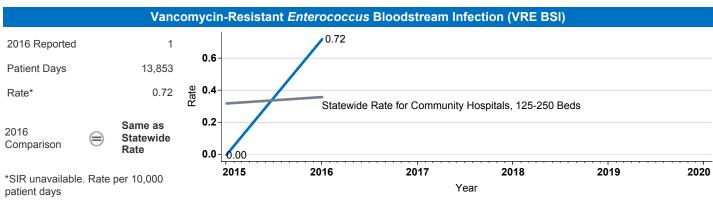
2018

Year

2020

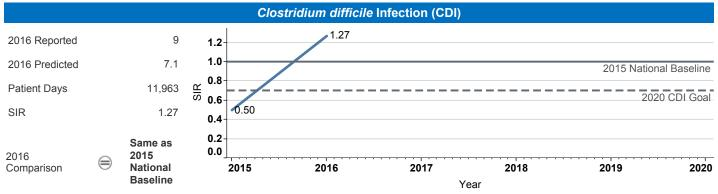
The blue lines show this hospital's healthcare-associated infection (HAI) incidence for 2015 and 2016, reported as standardized infection ratios (SIR) when possible. Each result is interpreted as the e Same, * Better, or * Worse than the national or state comparison.





2017

2016



Surgical Site Infection (SSI)

Procedure Type	Reported SSI	Predicted SSI	Number of Procedures	SIR	Compared with 2015 National Baseline	
Appendix surgery	0	0.1	49	Not enough procedures to calculate SIR		
Bile duct, liver or pancreatic surgery	0	0.0	2	Not enough procedures to calculate SIR		
Cardiac surgery	0	0.0	12	Not enough procedures to calculate SIR		
Cesarean section	1	0.2	246	4.22	\Rightarrow	Same
Colon surgery	0	0.2	8	Not enough procedures to calculate SIR		
Coronary bypass, chest and donor in	0	0.1	20	Not enough procedures to calculate SIR		
Coronary bypass, chest incision only	0	0.1	12	Not enough procedures to calculate SIR		
Exploratory abdominal surgery (lapar	0	0.1	24	Not enough procedures to calculate SIR		
Gallbladder surgery	0	0.0	38	Not enough procedures to calculate SIR		
Gastric surgery	0	0.0	2	Not enough procedures to calculate SIR		
Hip prosthesis	0	0.1	8	Not enough procedures to calculate SIR		
Hysterectomy, abdominal	0	0.2	41	0.00	⊜	Same
Hysterectomy, vaginal	0	0.0	7	Not enough procedures to calculate SIR		
Kidney surgery	0	0.0	1	Not enough procedures to calculate SIR		
Knee prosthesis	0	0.0	6	Not enough procedures to calculate SIR		
Laminectomy	0	0.0	13	Not enough procedures to calculate SIR		
Open reduction of fracture	0	0.1	15	Not enough procedures to calculate SIR		
Ovarian surgery	0	0.0	57	Not enough procedures to calculate SIR		
Pacemaker surgery	0	0.0	3	Not enough procedures to calculate SIR		
Small bowel surgery	0	0.1	6	Not enough procedures to calculate SIR		
Spinal fusion	0	0.0	4	Not enough procedures to calculate SIR		
Thoracic surgery	0	0.0	6	Not enough procedures to calculate SIR		

Data tables available from the California Health and Human Services Open Data Portal: https://chhs.data.ca.gov/
Information on interpreting this report: https://www.cdph.ca.gov/Programs/CHCQ/HAI/Pages/AnnualHAIReports.aspx