Healthcare-Associated Infections Report, 2016

County

Los Angeles

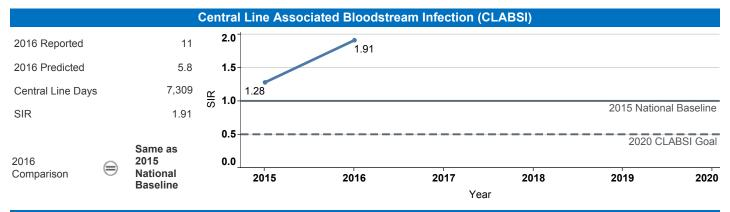
Southern California Hospital at Culver City (Culver City)

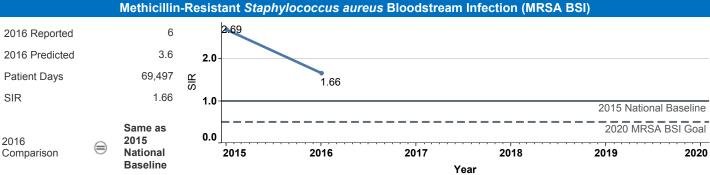


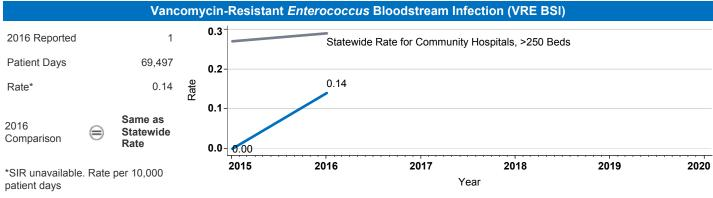


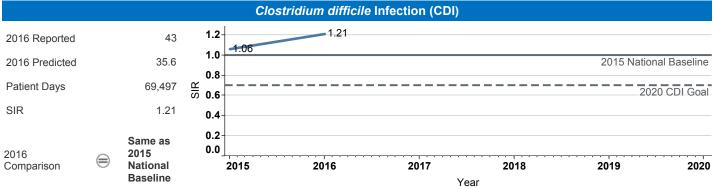
Select by Facility Name Southern California Hospital at...

The **blue lines** show this hospital's healthcare-associated infection (HAI) incidence for 2015 and 2016, reported as standardized infection ratios (SIR) when possible. Each result is interpreted as the Same, * Better, or * Worse than the national or state comparison.









Surgical Site Infection (SSI)

| Procedure Type | Reported SSI | Predicted SSI | Number of Procedures | SIR | Compared with 2015 National Baseline | |
|--|-----------------|------------------|-------------------------|--|--|------|
| Abdominal aortic aneurysm repair | 0 | 0.0 | 2 | Not enough procedures to calculate SIR | | |
| Appendix surgery | 0 | 0.1 | 24 | Not enough procedures to calculate SIR | | |
| Bile duct, liver or pancreatic surgery | 0 | 0.0 | 1 | Not enough procedures to calculate SIR | | |
| Colon surgery | 0 | 0.5 | 19 | 0.00 | \Rightarrow | Same |
| Coronary bypass, chest incision only | 0 | 0.0 | 1 | Not enough procedures to calculate SIR | | |
| Exploratory abdominal surgery (lapar | 0 | 0.1 | 9 | Not enough procedures to calculate SIR | | |
| Gallbladder surgery | 0 | 0.2 | 35 | 0.00 | \Rightarrow | Same |
| Gastric surgery | 0 | 0.3 | 44 | 0.00 | \Rightarrow | Same |
| Hip prosthesis | 0 | 0.2 | 30 | 0.00 | \Rightarrow | Same |
| Hysterectomy, abdominal | 0 | 0.0 | 1 | Not enough procedures to calculate SIR | | |
| Hysterectomy, vaginal | 0 | 0.0 | 1 | Not enough procedures to calculate SIR | | |
| Kidney surgery | 0 | 0.0 | 1 | Not enough procedures to calculate SIR | | |
| Knee prosthesis | 0 | 0.3 | 49 | 0.00 | \Rightarrow | Same |
| Laminectomy | 0 | 0.1 | 22 | Not enough procedures to calculate SIR | | |
| Open reduction of fracture | 0 | 0.1 | 22 | Not enough procedures to calculate SIR | | |
| Ovarian surgery | 0 | 0.0 | 2 | Not enough procedures to calculate SIR | | |
| Rectal surgery | 0 | 0.0 | 2 | Not enough procedures to calculate SIR | | |
| Small bowel surgery | 0 | 0.1 | 4 | Not enough procedures to calculate SIR | | |
| Spinal fusion | 0 | 0.6 | 51 | 0.00 | \Rightarrow | Same |
| Thoracic surgery | 0 | 0.0 | 12 | Not enough procedures to calculate SIR | | |

Data tables available from the California Health and Human Services Open Data Portal: https://chhs.data.ca.gov/

 ${\it Information~on~interpreting~this~report:~} \underline{{\tt https://www.cdph.ca.gov/Programs/CHCQ/HAI/Pages/AnnualHAIReports.aspx}}$