Healthcare-Associated Infections Report, 2016

Pomona Valley Hospital Medical Center (Pomona)

National

Baseline

2015

Comparison



Hospital Characteristics

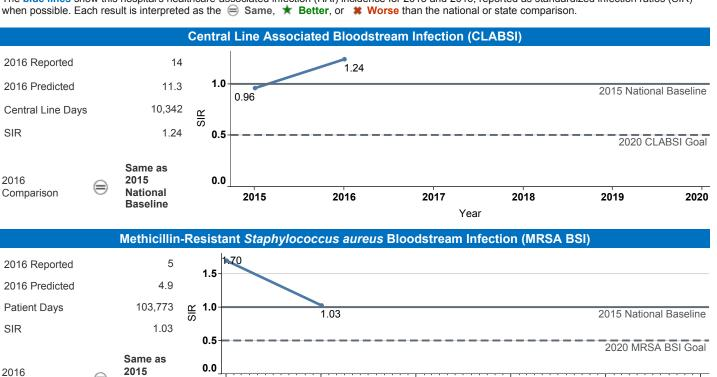
County Medical School Affiliation Hospital Type Los Angeles Graduate Community, > 250 beds

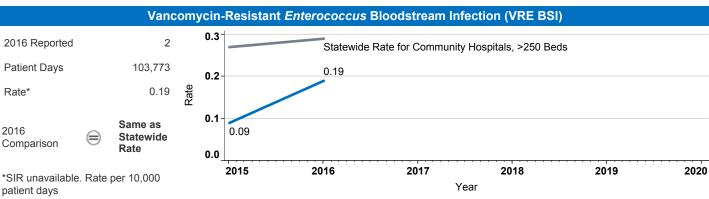
Select by Facility Name Pomona Valley Hospital Medic..

2019

2020

The blue lines show this hospital's healthcare-associated infection (HAI) incidence for 2015 and 2016, reported as standardized infection ratios (SIR)



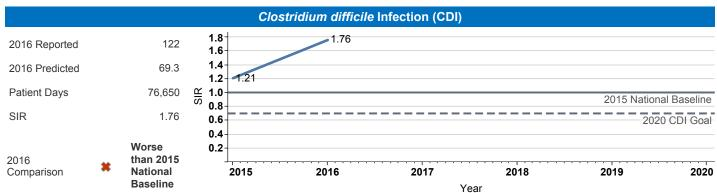


2016

2017

2018

Year



Surgical Site Infection (SSI)

Procedure Type	Reported SSI	Predicted SSI	Number of Procedures	SIR	Compared with 2015 National Baseline	
Abdominal aortic aneurysm repair				Not enough procedures to calculate SIR		
Appendix surgery	2	1.4	182	1.48	\Rightarrow	Same
Bile duct, liver or pancreatic surgery	0	0.2	14	Not enough procedures to calculate SIR		
Cardiac surgery	0	0.2	60	Not enough procedures to calculate SIR		
Cesarean section	5	3.3	2,187	1.53	\Rightarrow	Same
Colon surgery	2	2.5	119	0.79	\Rightarrow	Same
Coronary bypass, chest and donor in	1	1.2	125	0.85	\Rightarrow	Same
Coronary bypass, chest incision only	0	0.1	9	Not enough procedures to calculate SIR		
Exploratory abdominal surgery (lapar	1	1.4	300	0.71	\Rightarrow	Same
Gallbladder surgery	6	1.6	377	3.87	*	Worse
Gastric surgery	1	0.6	60	1.55	\Rightarrow	Same
Hip prosthesis	0	1.0	110	0.00	\Rightarrow	Same
Hysterectomy, abdominal	1	1.5	237	0.66	\Rightarrow	Same
Hysterectomy, vaginal	0	0.2	52	0.00	\Rightarrow	Same
Kidney surgery	1	0.1	22	Not enough procedures to calculate SIR		
Knee prosthesis	0	0.5	144	0.00	\Rightarrow	Same
Laminectomy	0	0.2	59	Not enough procedures to calculate SIR		
Open reduction of fracture	2	0.9	162	2.12	\Rightarrow	Same
Ovarian surgery	0	0.3	425	0.00	\Rightarrow	Same
Pacemaker surgery	0	0.3	137	0.00	\Rightarrow	Same
Rectal surgery	0	0.3	20	0.00	\Rightarrow	Same
Small bowel surgery	1	1.5	82	0.66		Same
Spinal fusion	1	0.4	57	2.82	\Rightarrow	Same
Spleen surgery	0	0.0	1	Not enough procedures to calculate SIR		
Thoracic surgery	0	0.1	27	Not enough procedures to calculate SIR		

Data tables available from the California Health and Human Services Open Data Portal: https://chhs.data.ca.gov/

 ${\it Information~on~interpreting~this~report:~} \underline{{\tt https://www.cdph.ca.gov/Programs/CHCQ/HAI/Pages/AnnualHAIReports.aspx}}$