Healthcare-Associated Infections Report, 2016

PIH Hospital, Downey (Downey)

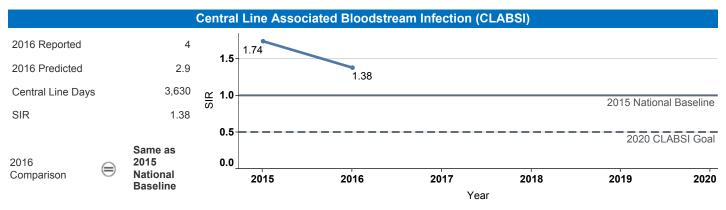


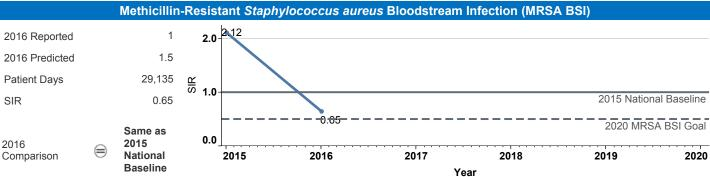


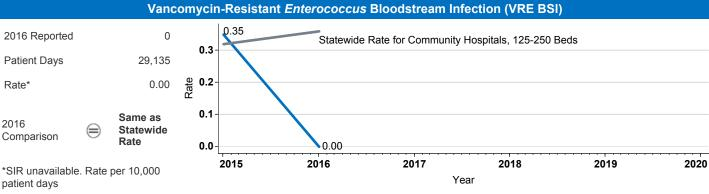
 County
 Medical School Affiliation
 Hospital Type
 Select by Facility Name

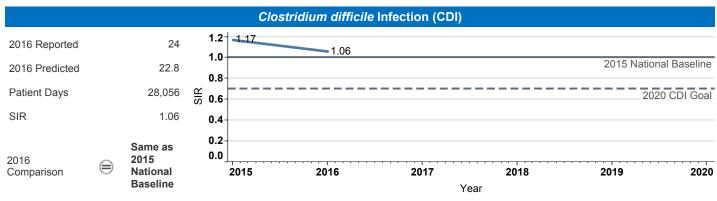
 Los Angeles
 Graduate
 Community, 125 – 250 beds
 PIH Hospital, Downey

The **blue lines** show this hospital's healthcare-associated infection (HAI) incidence for 2015 and 2016, reported as standardized infection ratios (SIR) when possible. Each result is interpreted as the Same, * Better, or * Worse than the national or state comparison.









Surgical Site Infection (SSI)

Procedure Type	Reported SSI	Predicted SSI	Number of Procedures	SIR	Compared with 2015 National Baseline	
Appendix surgery	0	0.5	121	0.00	\Rightarrow	Same
Cardiac surgery	0	0.0	14	Not enough procedures to calculate SIR		
Cesarean section	0	0.3	313	0.00	\Rightarrow	Same
Colon surgery	0	0.7	34	0.00	\Rightarrow	Same
Coronary bypass, chest and donor in	0	0.2	32	Not enough procedures to calculate SIR		
Coronary bypass, chest incision only	0	0.0	5	Not enough procedures to calculate SIR		
Exploratory abdominal surgery (lapar	0	0.1	22	Not enough procedures to calculate SIR		
Gallbladder surgery	0	0.3	110	0.00	\Rightarrow	Same
Gastric surgery	0	0.2	9	Not enough procedures to calculate SIR		
Hip prosthesis	0	0.5	76	0.00	\Rightarrow	Same
Hysterectomy, abdominal	0	0.3	54	0.00	\Rightarrow	Same
Hysterectomy, vaginal	0	0.1	12	Not enough procedures to calculate SIR		
Knee prosthesis	3	0.8	178	3.66	\Rightarrow	Same
Laminectomy	0	0.1	19	Not enough procedures to calculate SIR		
Open reduction of fracture	0	0.3	53	0.00	\Rightarrow	Same
Ovarian surgery	0	0.0	20	Not enough procedures to calculate SIR		
Pacemaker surgery	0	0.1	35	Not enough procedures to calculate SIR		
Rectal surgery	0	0.2	7	Not enough procedures to calculate SIR		
Small bowel surgery	0	0.2	13	0.00		Same
Spinal fusion	0	0.0	3	Not enough procedures to calculate SIR		
Spleen surgery	0	0.0	2	Not enough procedures to calculate SIR		
Thoracic surgery	0	0.0	17	Not enough procedures to calculate SIR		

Data tables available from the California Health and Human Services Open Data Portal: https://chhs.data.ca.gov/
Information on interpreting this report: https://www.cdph.ca.gov/Programs/CHCQ/HAI/Pages/AnnualHAIReports.aspx