Healthcare-Associated Infections Report, 2016

Encino Hospital Medical Center (Encino)

County

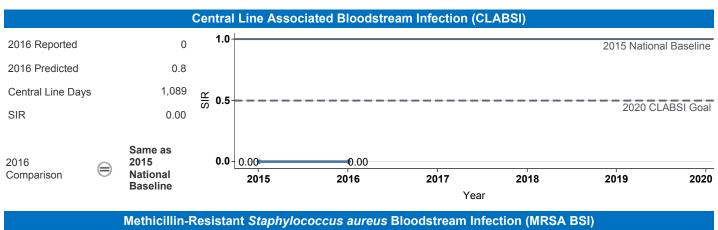
Los Angeles

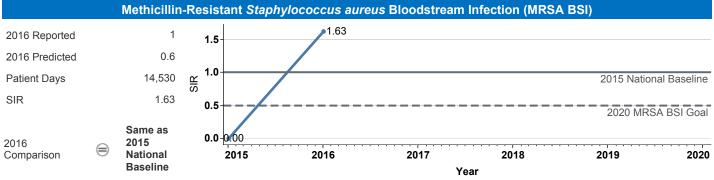


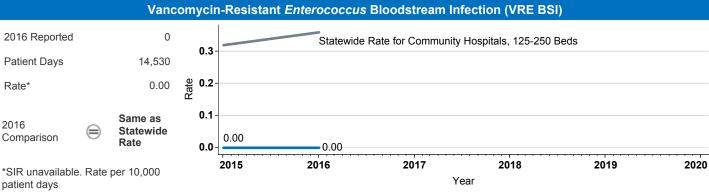


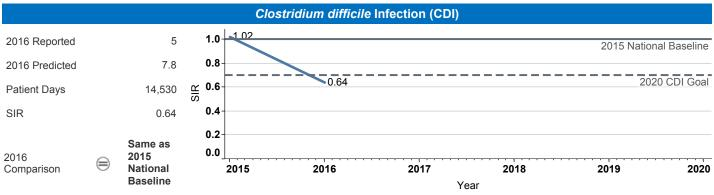
Select by Facility Name Encino Hospital Medical Center

The **blue lines** show this hospital's healthcare-associated infection (HAI) incidence for 2015 and 2016, reported as standardized infection ratios (SIR) when possible. Each result is interpreted as the Same, * Better, or * Worse than the national or state comparison.









Surgical Site Infection (SSI)

Procedure Type	Reported SSI	Predicted SSI	Number of Procedures	SIR	Compared with 2015 National Baseline
Appendix surgery	0	0.0	14	Not enough procedures to calculate SIR	
Colon surgery	0	0.0	1	Not enough procedures to calculate SIR	
Exploratory abdominal surgery (lapar	0	0.1	8	Not enough procedures to calculate SIR	
Gallbladder surgery	0	0.0	8	Not enough procedures to calculate SIR	
Hip prosthesis	0	0.1	9	Not enough procedures to calculate SIR	
Hysterectomy, abdominal	0	0.0	3	Not enough procedures to calculate SIR	
Knee prosthesis	0	0.0	1	Not enough procedures to calculate SIR	
Open reduction of fracture	0	0.1	20	Not enough procedures to calculate SIR	
Pacemaker surgery	0	0.0	6	Not enough procedures to calculate SIR	

Data tables available from the California Health and Human Services Open Data Portal: https://chhs.data.ca.gov/

 ${\it Information~on~interpreting~this~report:~} \underline{{\tt https://www.cdph.ca.gov/Programs/CHCQ/HAI/Pages/AnnualHAIReports.aspx}}$