Healthcare-Associated Infections Report, 2016

Community Hospital Long Beach (Long Beach)



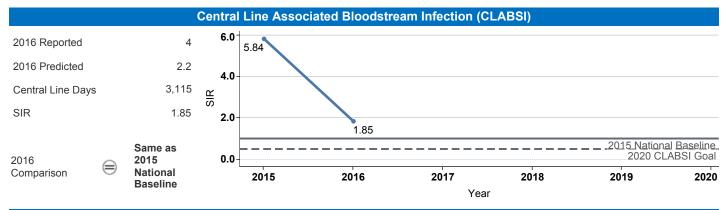


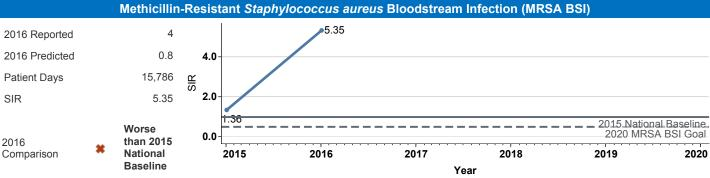
County Medical School Affiliation Hospital Type

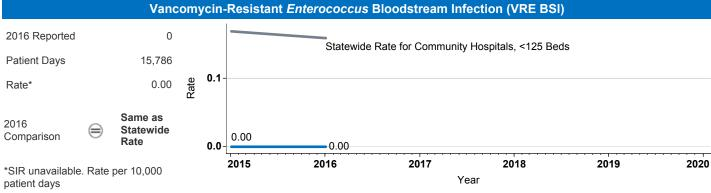
Los Angeles No Community, < 125 beds

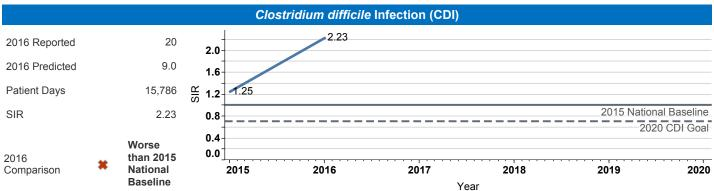
Select by Facility Name Community Hospital Long Bea..

The **blue lines** show this hospital's healthcare-associated infection (HAI) incidence for 2015 and 2016, reported as standardized infection ratios (SIR) when possible. Each result is interpreted as the Same, * Better, or * Worse than the national or state comparison.









Surgical Site Infection (SSI)

Procedure Type	Reported SSI	Predicted SSI	Number of Procedures	SIR	Compared with 2015 National Baseline	
Appendix surgery	1	0.1	40	Not enough procedures to calculate SIR		
Bile duct, liver or pancreatic surgery	0	0.0	1	Not enough procedures to calculate SIR		
Colon surgery	0	0.4	18	0.00	\Rightarrow	Same
Exploratory abdominal surgery (lapar	0	0.1	19	Not enough procedures to calculate SIR		
Gallbladder surgery	0	0.1	28	Not enough procedures to calculate SIR		
Gastric surgery	0	0.0	2	Not enough procedures to calculate SIR		
Hip prosthesis	0	0.1	24	Not enough procedures to calculate SIR		
Open reduction of fracture	1	0.4	68	2.81	\Rightarrow	Same
Ovarian surgery	0	0.0	7	Not enough procedures to calculate SIR		
Pacemaker surgery	0	0.0	11	Not enough procedures to calculate SIR		
Small bowel surgery	0	0.2	9	Not enough procedures to calculate SIR		
Spinal fusion	0	0.0	1	Not enough procedures to calculate SIR		
Thoracic surgery	0	0.0	3	Not enough procedures to calculate SIR		

Data tables available from the California Health and Human Services Open Data Portal: https://chhs.data.ca.gov/

 ${\it Information~on~interpreting~this~report:~} \underline{{\tt https://www.cdph.ca.gov/Programs/CHCQ/HAI/Pages/AnnualHAIReports.aspx}}$