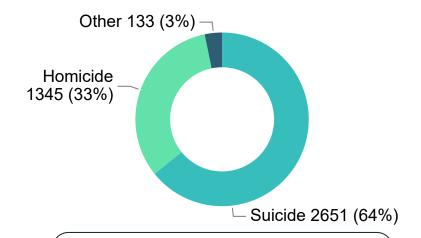
## CalVDRS Deaths in 2020



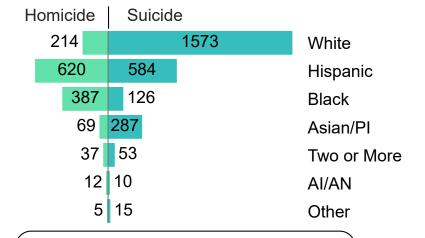
The California Violent Death Reporting System (CalVDRS) is housed in the Injury and Violence Prevention Branch in the California Department of Public Health. CalVDRS is funded by the Centers for Disease Control and Prevention to conduct statewide surveillance on violent deaths that occur in California. Violent deaths include homicide (including legal intervention deaths that result from law enforcement acting in the line of duty), suicide, unintentional firearm deaths, and deaths for which the intent could not be determined. CalVDRS collects data from multiple sources (death certificates, medical examiner/coroner reports, and law enforcement reports) in order to gain a more comprehensive understanding of the circumstances surrounding these deaths. The goal of this system is to assist stakeholders in the development of public health prevention strategies, interventions, and policies to reduce the number of violent deaths that occur each year.

## There were **6,927** violent deaths in **California** in 2020. Reports were abstracted for 4,129 deaths in 34 counties, described here.

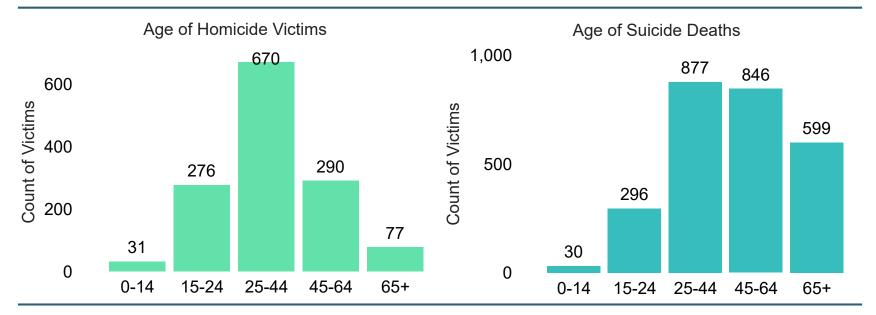
Note: Counts may not equal total numbers due to unknown information.



Note: 81 legal intervention deaths are included in homicide death counts.



PI: Pacific Islander; AI/AN: American Indian/Alaska Native




Sex of Homicide Victims

Sex of Suicide Deaths

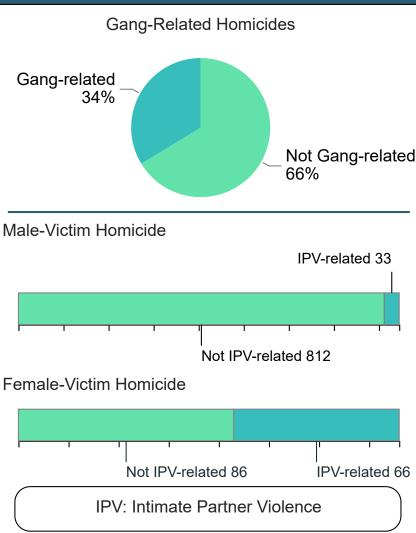
Male	1138	Male	2056
Female	207	Female	595

## CalVDRS Deaths in 2020

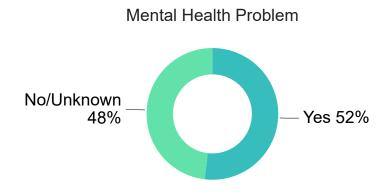




Firearms were used in 35% of deaths by suicide and in 72% of homicide deaths. Overall, firearms were used in 47% of violent deaths, representing 1,938 deaths.

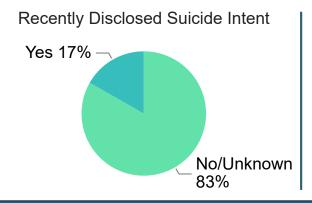


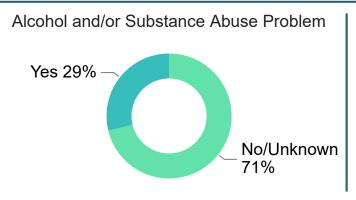
## Suicide and Mental Health



23% of those who died by suicide were noted to have been in a depressed mood.

Depression, Bipolar Disorder, Anxiety, and Schizophrenia were the most common mental health diagnoses of those who died by suicide.





Scan to provide feedback!

https://tinyurl.com/
CalVDRS20

Note: 2020 CalVDRS data was collected for 34 counties and is not representative of California. For more information about CalVDRS please email at CalVDRS@cdph.ca.gov.