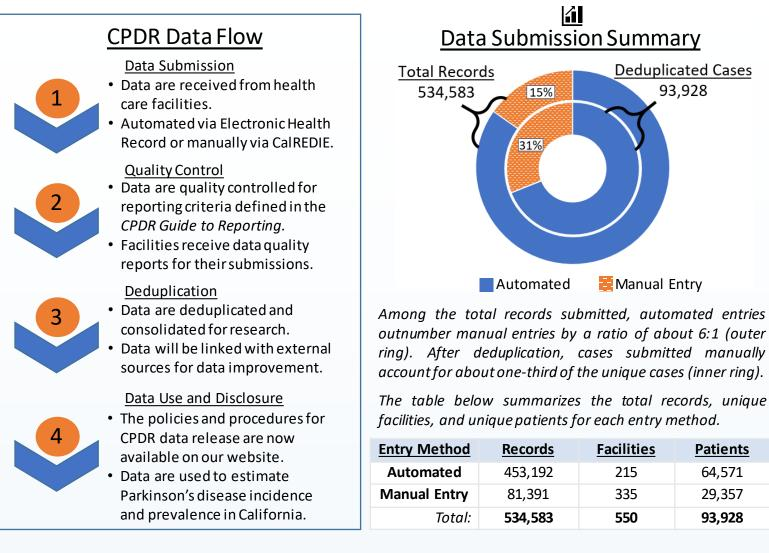


# <u>California Parkinson's Disease Registry</u> Program Summary April 2022



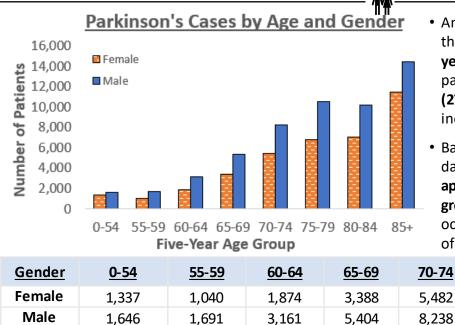




## **Registry and Reporting Highlights**

- As of December 31, 2021, CPDR received <u>534,583 total records</u> from 550 reporting entities, representing approximately <u>93,928</u> unique Parkinson's patients in California.
  - CPDR continues to onboard health facilities, process data, and increase data capture.
- Records submitted automatically continue to outnumber those submitted manually, although both reporting methods contribute a substantial amount of patient data to CPDR.
- Data has been successfully collected through the first three and a half years of mandated reporting, which began on July 1, 2018.
- Assembly Bill 133 (Chaptered July 11, 2021) has extended the California Parkinson's Disease Registry indefinitely.

Source: California Parkinson's Disease Registry (December 31, 2021).



- Among the patients currently in the registry, the number of patients under the age of 55 years is 2,983 (3 percent). The number of patients over the age of 85 years is 25,984 (27 percent), reflecting the age-related increase in Parkinson's risk.
- Based on data as of December 31, 2021, CPDR data show a male-to-female ratio of approximately 1.5:1 or almost a 50 percent greater likelihood of Parkinson's disease occurring in males within the current sample of data.

80-84

7,115

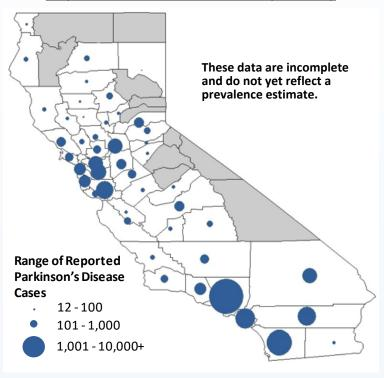
10,213

85+

11,520

14,464

### **Reported Parkinson's Cases by County**



Some counties have been omitted for de-identification purposes.

### Demographics of Parkinson's Patients\*

75-79

6,779

10,515

<u>Sex</u>		
Characteristic	Count (N)	Percent (%)
Male	55,332	59.1
Female	38,535	40.8
Other/Unknown	61	0.1

#### <u>Race</u>

Characteristic	Count (N)	Percent (%)
White	58,013	61.8
Asian	8,405	8.6
Black or African American	3,149	3.3
American Indian or Alaska Native	640	0.7
Native Hawaiian or Other Pacific Islander	321	0.3
Other/Unknown	23,760	25.3

#### **Ethnicity**

Characteristic	Count (N) Per	cent (%)
Not Hispanic or Latino	64,155	68.3
Hispanic or Latino	11,741	12.5
Unknown	18,032	19.2

\*Does not account for misdiagnosis or completeness

## Program Highlights and Next Steps

- CPDR has published and implemented a data disclosure protocol which allows qualified researchers with a valid scientific interest to apply for CPDR data.
- CPDR continues to improve the completeness and quality of registry data, including raceethnicity, and develop estimates of statewide Parkinson's disease incidence and prevalence.
- Despite incomplete reporting, data from CPDR recapitulates previous epidemiological findings
  of increased Parkinson's disease risk among men and with increasing age.

Source: California Parkinson's Disease Registry (December 31, 2021).

California Parkinson's Disease Registry | www.cdph.ca.gov/parkinsons | 916-731-2500