Antimicrobial Stewardship and Infection Prevention

Last Revised 2019

Healthcare-Associated Infections Program
Center for Health Care Quality
California Department of Public Health



Objectives

- Illustrate the link between antimicrobial stewardship and infection prevention
- Review core elements of antimicrobial stewardship, and opportunities for coordination with infection prevention
- Review roles of nursing staff in antimicrobial stewardship programs



Antimicrobial Stewardship and Infection Prevention are Linked

Antimicrobial Use

Infection

Antimicrobial Resistance, Clostridium difficile

Transmission

2



Clostridium difficile Pathogenesis

Ingest C. difficile spores transmitted to patients via the hands of healthcare personnel and environment

Changes in lower intestinal flora due to antimicrobial use allows proliferation of *C. difficile* in colon

Toxin A & B production leads to colon damage

Two Preventable Events in CDI

The following events may occur separately and in any order, but both are required for infection to occur:

- 1. The *C.difficile* bacterium or spore is ingested
- 2. The normal **intestinal flora is compromised** allowing for *C.difficile* to establish itself and proliferate



Focus Interventions on Preventable Events

- 1. The *C.difficile* bacterium or spore is ingested
 - → Hand hygiene
 - → Environmental cleaning and disinfection
- 2. The normal intestinal flora is compromised allowing for *C.difficile* to establish itself and proliferate

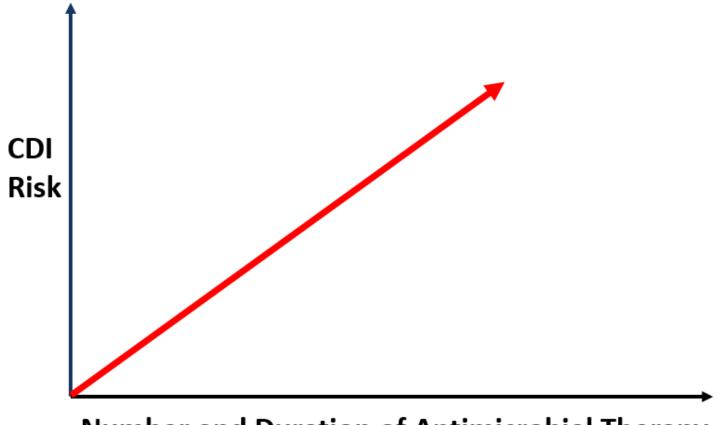


Focus Interventions on Preventable Events - continued

- 1. The *C.difficile* bacterium or spore is ingested
- 2. The normal **intestinal flora is compromised** allowing for *C.difficile* to establish itself and proliferate
 - → Antimicrobial stewardship



Increased Risk of CDI With Cumulative Antimicrobial Exposure







Antimicrobial Stewardship

- Promote and measure appropriate antimicrobial use by optimizing antimicrobial selection, dosing, route, and duration of therapy
 - Improved patient care, increased cure rates, reduced treatment failures
 - Reductions in hospital rates of CDI and antimicrobial resistance
 - Decreased or controlled costs



Regulatory Mandates

Requirements highlight key roles of infection prevention programs in advancing successful antimicrobial stewardship interventions across the continuum care.







Elements of Antimicrobial Stewardship Programs (ASP)

- Leadership Commitment:
 Dedicate necessary resources
- Accountability: Appoint a leader responsible for program outcomes
- Drug Expertise: Appoint pharmacist leader responsible for working to improve antimicrobial use
- Action: Implement at least one recommended action
- Diagnosis: Promote accurate and timely testing, and ensure appropriate indications

- Tracking: Monitor antibiotic prescribing and resistance patterns
- Reporting: Regularly report information on antibiotic use and resistance to doctors, nurses, and relevant staff
- Education: Educate clinicians about resistance and optimal prescribing

What are the Roles and Alignment with Infection Prevention and Nursing?

Leadership Commitment and Accountability: Antimicrobial Stewardship/Infection Prevention Alignment

- Both infection prevention and antimicrobial stewardship programs require
 - Leadership commitment
 - Accountability
 - Multidisciplinary engagement among physician, pharmacist, and nursing champions
- Infection prevention and antimicrobial stewardship are
 both critical patient safety programs
 - Align strategies to promote, disseminate, measure and sustain best practices



Drug Expertise: Contributions from Nursing Staff

- Nursing staff can obtain and document a detailed allergy history
 - Include details of timing and nature of reaction
- Nursing staff can educate patients and families
 - What constitutes an accurate antibiotic allergy history



Example

Penicillin (Beta-Lactam) Allergy Assessments and CDI Prevention

- Patients with reported penicillin (beta-lactam) allergies frequently receive alternative antimicrobials and are at increased risk of CDI
- Penicillin (beta-lactam) allergy assessments and skin testing for patients with reported allergy
 - Improve use of preferred penicillin (beta-lactam) therapy
 - Reduce use of alternative agents with greater CDI risk



ASP Action: Roles of Nursing Staff

- Inform decisions to start antimicrobials promptly upon early signs of likely bacterial infections, including sepsis
- Prompt and participate in discussions about changes in antimicrobial use by evaluating and communicating patients' clinical status and medical history
 - 48-72 hour antibiotic "timeout" -> stop or narrow therapy
 - Readiness for transition from intravenous to oral therapy
 - History of CDI or other antibiotic complication
- Perform medication reconciliations during patient transitions of care



Example

Avoid Unnecessary Antimicrobial Therapy in Patients with CDI

- Optimal CDI treatment includes stopping or avoiding non-CDI antimicrobial use wherever possible
 - "Flag" patients with risk factors or recent CDI and alert prescriber to avoid antibiotics or to use lower-risk agents
 - Target patients with CDI diagnoses for medication review to identify and discontinue unnecessary antibiotics



Diagnosis: Nursing and Infection Prevention Roles

- Promote optimal use of diagnostic tests and microbiology cultures
 - Verify reason for test is appropriate
 - Use proper specimen collection technique and transport to a laboratory in a timely manner
 - Ensure specimens are collected before antimicrobials are started



Example

Accuracy of CDI Diagnosis

- Sensitive diagnostic testing methods allow for rapid identification of patients with CDI
 - Prompt initiation of CDI therapy improves patient outcomes
 - Prompt initiation of Contact precautions minimizes transmission risk to others
- Sensitive diagnostic tests sometimes used inappropriately
 - Detect asymptomatic C. difficile colonization
 - Initiate unnecessary CDI therapy



Example CDI Testing

- CDI testing should be limited to symptomatic patients with unformed stool
 - Presence of unexplained and new-onset diarrhea
 - >3 unformed stools over 24 hours
- Implement pre-agreed criteria for CDI testing
 - Algorithm to direct proper testing
 - Discontinue laxatives 24-48 hours prior to testing
 - Laboratory rejects testing if formed stool (does not conform to shape of container)



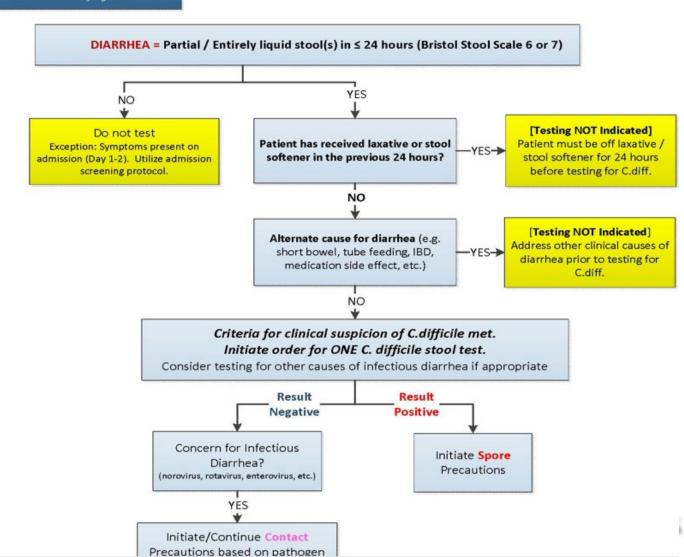
Clinical C. difficile Testing Protocol

The protocol does not substitute for clinical assessment and judgment

Protocol Initiation Criteria

- 1. Age >1 year old.
- Testing cannot be repeated if already performed within 7 days (regardless of result).
- For use on day 3+ of inpatient admission (else use Admission Screening Protocol).

Example CDI Testing Algorithm



Tracking: Antimicrobial Stewardship / Infection Prevention Collaboration

- Conduct HAI surveillance
 - Use surveillance data to prioritize ASP interventions
- Consult regarding use of NHSN (Hospitals only)
 - NHSN Antimicrobial Use and Resistance (AUR) module tracks and analyzes antimicrobial use and resistance trends



Reporting: Antimicrobial Stewardship / Infection Prevention Collaboration

- Provide feedback of HAI data
 - Clinicians, patient safety and medical executive committees, board of directors, and other stakeholders
- Provide feedback that is timely, frequent, individualized, non-punitive, and customized



Example

Establish CDI Reduction Goals for the ASP

- Include the hospital infection preventionist as an active ASP participant
- Use CDI surveillance data to prioritize ASP interventions
 - Example: Identify locations and service lines with the highest CDI incidence
- Track and report CDI incidence as a primary ASP outcome



Education: Antimicrobial Stewardship / Infection Prevention Collaboration

- Create educational strategies to address each discipline's clinical interests
 - Include why infection prevention and antimicrobial stewardship is of value to staff and their patients
- Consider team-oriented and problem-based trainings, including multidisciplinary workshops, bedside teaching, and simulation-based training



Nursing as the Hub of Communication for Antimicrobial Use Stakeholders





Facilities work together to protect patients.

Common Approach (Not enough)

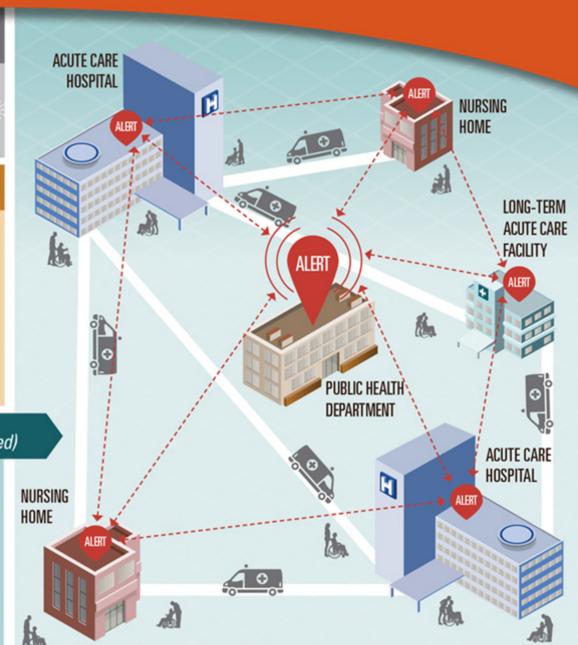
 Patients can be transferred back and forth from facilities for treatment without all the communication and necessary infection control actions in place.

Independent Efforts (Still not enough)

- Some facilities work independently to enhance infection control but are not often alerted to antibiotic-resistant or C. difficile germs coming from other facilities or outbreaks in the area.
- Lack of shared information from other facilities means that necessary infection control actions are not always taken and germs are spread to other patients.

Coordinated Approach (Needed)

- Public health departments track and alert health care facilities to antibioticresistant or *C. difficile* germs coming from other facilities and outbreaks in the area.
- Facilities and public health authorities share information and implement shared infection control actions to stop spread of germs from facility to facility.



Antimicrobial Stewardship Across Transitionsof Care

- Establish consistency of practice and messaging about antimicrobial use across diverse care settings
- Ensure communication of antimicrobial indication and anticipated duration when patients transfer between facilities
 - Avoid duplicative or unnecessarily prolonged courses of antimicrobial therapy, which increase CDI risk
- Ensure communication and documentation of patient symptoms upon transfer
 - Ensure appropriate diagnostic testing and infection control measures implemented promptly



Interfacility Transfer Communication Tool

- Document antimicrobials patient is receiving, including
 - Antimicrobial name, dose, frequency
 - What infection is being treated
 - Start and anticipated stop dates

INFECTION CONTROL TRANSFER FORM

This form should be sent with the patient/resident upon transfer. It is NOT meant to be used as criteria for admission, only to foster the continuum of care once admission has been accepted.

Patient/Resident (Last Name, First Name): Date of Birth: Transfer Date: Sending Facility Name: Contact Name: Contact Phone: **Receiving Facility Name:** □ No **Currently in Isolation Precautions?** □ **Yes** isolation If Yes, check: ☐ Contact ☐ Droplet ☐ Airborne ☐ Other: precautions Did or does have (send documentation, e.g. culture and antimicrobial Current (or previous) infection susceptibility test results with applicable dates): or colonization, or ruling out * MRSA VRE □ No Acinetobacter resistant to carbapenem antibiotics known MDRO or E. coli, Klebsiella or Enterobacter resistant to carbapenem antibiotics (CRE) communicable E. coli or Klebsiella resistant to expanded-spectrum cephalosporins (ESBL) diseases C. difficile Other^: □ (current or ruling ^e.g. lice, scabies, disseminated shingles, norovirus, flu, TB, etc out*) *Additional information if known: Check yes to any that currently apply**: □ Cough/uncontrolled respiratory secretions □ No ☐ Acute diarrhea or incontinent of stool symptoms / PPE □ Incontinent of urine □ Draining wounds not required as □ Other uncontained body fluid/drainage □ Vomiting "contained" □ Concerning rash (e.g.; vesicular) **NOTE: Appropriate PPE required ONLY if incontinent/drainage/rash NOT contained. PERSONAL PROTECTIVE EQUIPMENT CONSIDERATIONS Answers to sections above **ANY YES** ALL NO Person completing form: CHECK ALL PPE TO BE CONSIDERED AT RECEIVING FACILITY Date: Is the patient <u>currently</u> on antibiotics? Antibiotic Dose, Frequency Treatment for: Start date: Stop date: Does the patient <u>currently</u> have any of the following devices? □ Yes □ No □ Central Line/ PICC, Date inserted: / / □ Subrapubic catheter □ Hemodialysis Catheter □ Percutaneous gastrostomy tube ☐ Urinary Catheter, Date inserted: __/__/__ □ Tracheostomy □ Fecal management system Were immunizations received at sending facility? □ Yes If yes, specify: Date(s):

Affix any patient labels here.

Summary

- Antimicrobial stewardship and infection prevention programs complement each other to promote patient safety
- Infection prevention and nursing staff have critical roles to play in antimicrobial stewardship programs



Questions?

For more information or consultation, contact HAIProgram@cdph.ca.gov or (510) 412-6060.

